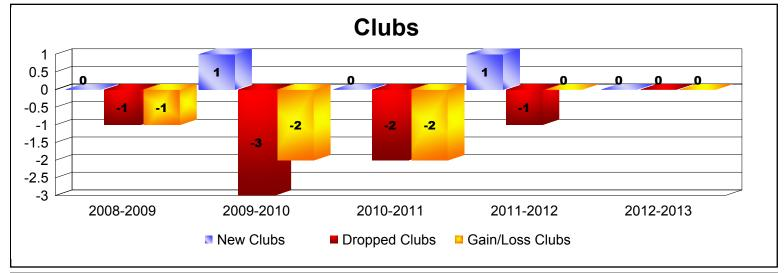
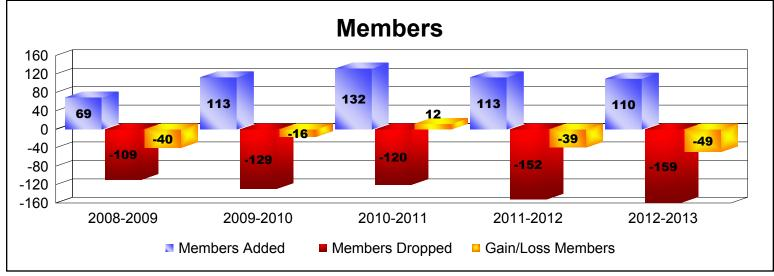
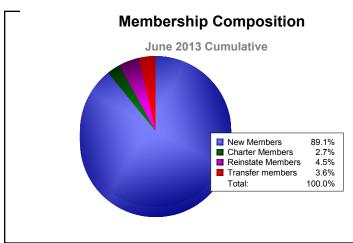
District 16 D

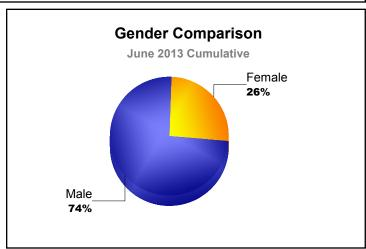
As of June 2013 Cumulative

Year	New Clubs	Dropped Clubs	Gain/ Loss Clubs	New Members	Charter Members	Reinstate Members	Transfer Members	Total Member Added	Total Members Dropped	Gain/ Loss Members
2008-2009	0	-1	-1	57	0	8	4	69	-109	-40
2009-2010	1	-3	-2	65	24	21	3	113	-129	-16
2010-2011	0	-2	-2	118	0	7	7	132	-120	12
2011-2012	1	-1	0	81	24	5	3	113	-152	-39
2012-2013	0	0	0	98	3	5	4	110	-159	-49
Average	0	-1	-1	84	10	9	4	107	-134	-26









MBR0065 Page 1 of 1 9/12/2013 11:17:53AM